



stoma Academy

Professional knowledge transfer.

Become a participant in a stoma® hands-on workshop, organized by the "stoma" Academy".

Learn under professional guidance from experienced instructors. Train your dexterity during the generous practical part.

Test up-to-date instruments and state-of-the-art techniques in an indication-related and hands-on manner. The instruments agreed with the speaker are provided by stoma® during the course.

You can find the current course dates at www.stoma.de/en/events/ stoma-academy or in our shop at www.stoma-shop.com (courses)

Register now!


With kind support of our partners:






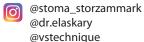


More information at:











Curriculum vitae Dr. Abdelsalam Elaskary

Dr. Abdelsalam Elaskary is the founder of the vestibular socket therapy treatment protocol (VST), the owner of the Elaskary & Associates clinic and educational institute located in Alexandria, Egypt.


He currently is a visiting lecturer at the University of New York (NYU) and the president of the Arab society of oral implantology (ASOI) in Cairo.

Dr. Abdelsalam Elaskary authored three text books in the field of dental implantology and oral reconstruction, all published by John Wiley and translated into several languages:

- "Reconstructive Aesthetic Implant Surgery"
- "Fundamentals of Esthetic Implant Dentistry"
- "Advances of Esthetic Implant Dentistry"

He as well authored numerous articles in the field of implant dentistry.

The unique instruments for the Vestibular Socket Therapy were developed by Dr. Elaskary.



Limitless immediacy

The Vestibular Socket Therapy

January 30 - 31, 2026

Liptingen, Germany





since 1919



Dr. Abdelsalam Elaskary



www.stoma.de © 2025 Storz am Mark GmbH



Course contents

This course will highlight the extensively published studies and 5 years follow up using the VST protocol with a special emphasis on the long term follow up data. The VST protocol offers shortened treatment time, reduces the number of surgical interventions to only one, preserve the original socket orifice topography with minimal or no mid facial post restorative recession, and allows the total socket rehabilitation.

The vestibular socket therapy is a unique minimally invasive intervention, that allows the placement of immediate implants in compromised sockets presented with or without active infective signs. The presentation will also highlight hopeless root removal protocol that allows the removal of subgingivally located roots without any risk of any marginal soft tissue laceration nor socket osseous housing expansion. The vestibular socket preservation technique presents a new vision of socket preservation eliminating the previous known pitfalls of the conventional method.

In this unique course you will get the opportunity to try specially fabricated training VST models and newly designed VST instruments kit. You learn how to place immediate implants via CAD/CAM on the training model and watch the unique VST animations that facilitate the complete understanding of the concept.

Workshop practice:

- use the VST approach to treat defective labial plate of bone
- > 3-dimensional placement of immediate implant in the esthetic zone
- > experience using the dual guide to perform vestibular root removal technique
- > stabilize the bone shield to regenerate the lost labial plate of bone
- > chair-side fabrication of customized healing during the VST surgery
- repair palatal bone socket defect by using the palatal access incision and bone shield placement

► fabricate immediate provisional restoration immediately in non-functional immediate loading cases

- > apply the 6 days protocol to treat infected sockets immediately
- ➤ use alloderm or novomatrix to treat thin-walled socket soft tissues
- > treat healed defects of alveolar bone ridge with VTT (Vestibular Tunnelling Therapy) with palatal access shield stabilization

Day 1 (incl. coffee and lunch breaks):

| , - (| |
|-------------|---|
| 09:00-09:30 | Registration, refreshments and coffee, acquaintance |
| 09:30-10:30 | Fresh extraction sockets: biology, physiology and |
| | management of various socket conditions |
| 10:30-11:00 | Short break |
| 11:00-12:30 | The rational of Vestibular Socket Therapy |
| | |

12:30-14:00 Lunch break

14:00-15:00 A step-by-step protocol of the VST and clinical

applications, general discussions

15:00-15:30 Short break

15:30-17:00 Clinical applications

Day 2 (incl. coffee break):

09:00-10:30 Management of treatment complications

10:30-11:00 Short break

Organizer:

11:00-14:00 Hands on workshop on the VST

> Results in only 8 weeks of treatment time







Dr. Abdelsalam Elaskary CPD points:

Course language: English

Course location: **stoma** Academy

Emminger Str. 39

78576 Emmingen-Liptingen, Germany January 30, 2026: 09:00 am to 05:00 pm January 31, 2026: 09:00 am to 05:00 pm

(incl. breaks)

Course fee: 1.695,-- € (plus legal VAT)

Included: catering, hands on model, manufacturing tour

Number of participants: limited

18 (according to the guidelines and the

scoring of BZAeK / DGZMK / KZBV)

Registration: Please register at the latest on January 12,

2026 with the course registration form or at www.stoma-shop.com (Courses).

Registration conditions: see www.stoma.de/en/events/all-dates

Stoma Dentalsysteme GmbH & Co KG

stoma Academy Emminger Str. 39

78576 Emmingen-Liptingen, Germany

07465/9260-16 Tel: 07465/9260-7716 F-Mail: events@stoma.de

Course registration

Limitless immediacy Course:

The Vestibular Socket Therapy

stoma Academy Course location:

Emminger Str. 39

78576 Emmingen-Liptingen, Germany

Date/time: January 30, 2026: 09:00 am to 05:00 pm

January 31, 2026: 09:00 am to 05:00 pm

(incl. breaks)

Course fee: 1.695,-- € (plus legal VAT)

| Title, Last name: |
|---|
| Given name: |
| Practice/clinic: |
| Address: |
| ZIP, City: |
| Country: Phone: |
| E-mail: |
| I herewith accept the registration conditions (see www.stoma.de/en/events/all-dates) and register bindingly for the course. Please book the course fee by SEPA Direct Debit (SDD) from my account. (Creditor identifier: DE15ZZZ00000040148, Unique Mandate Reference = Your client number) |
| IBAN: |
| BIC: |
| Account holder: |
| Date/Signature: |
| I hereby accept the registration conditions (see www.stoma.de/en/events/all-dates) and register bindingly for the course. I will remit the course fee within one week. Volksbank Donau-Neckar eG, IBAN: DE20 6439 0130 0000 6500 05 BIC: GENODES1TUT (Please mention your name and course date) |
| Date/Signature: |
| Please mention a different billing address if applicable. |

www.stoma.de

Speaker:

Date/time: